Name:



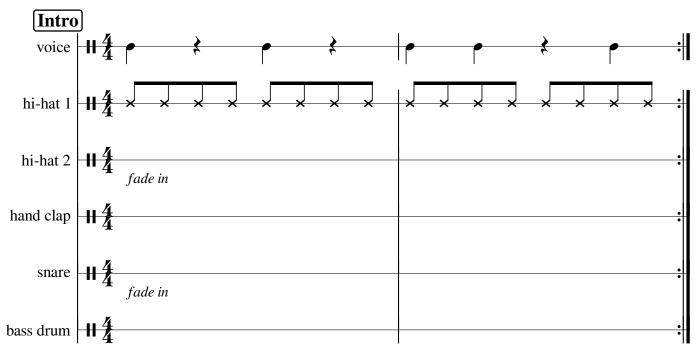
Scan for audio

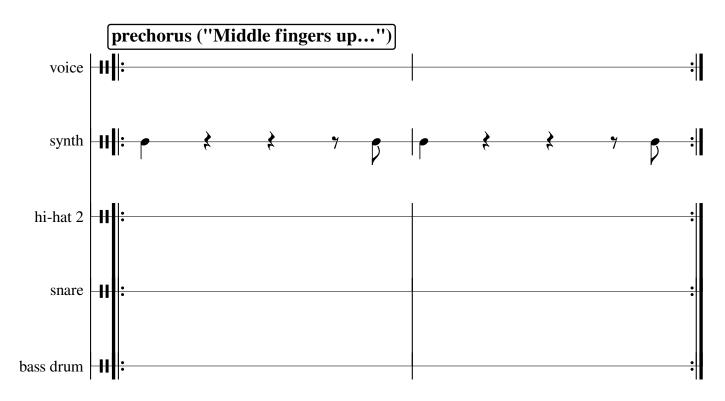
Summary: Transcribe some rhythms from "Sorry" by Beyoncé to learn to detect **straight syncopation** and **tresillo.**


- 1. Using the lines provided, transcribe the rhythms of each of the indicated sections and instruments. You may ignore any slight variations between repetitions—focus on the overall impression of the rhythm.
- 2. Circle and label all examples of straight syncopations or tresillo.

This may be a difficult task for you, so collaboration is encouraged! You may turn this in as a group assignment if you wish, but the following step is required:

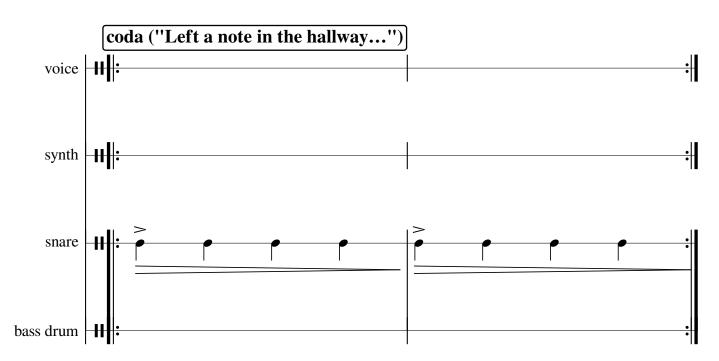
3. At the end of the worksheet, explain your process and how each person participated. Each participant should write their name on the line above in order to get credit. *Make sure this is aiding your learning, not replacing it.*







Megan L. Lavengood. © 2022. CC BY–SA 4.0. Open Music Theory. –Page 2 of 3–



Explanation of group work. If you worked together on this assignment, summarize your process and how each person particiapted/contributed.