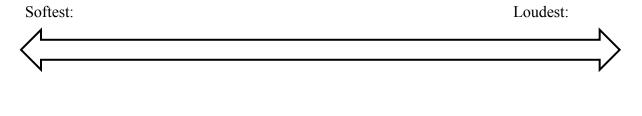

Name:		

Assignment # 1: Dynamics, Articulations, Tempi, Stylistic Periods, Structural Features

1. "Dynamics." Directions: Order the following dynamics below in the six blanks, from softest to loudest. Then, answer the questions.



- A) What is the difference between a *crescendo* and *decrescendo*?
- B) Why are "hairpins" so named?
- C) What is the difference between a decrescendo and a diminuendo?
- D) Draw either a *crescendo* or *decrescendo* "hairpin" between the following dynamics (you will need one of each).




2. "Articulation." Directions: Write the indicated articulation markings on the staves.


Write a slur connecting the first note to the last note:



Write legato markings above each note:




Write staccato markings above each note:



Write marcato markings above each note:



Write accents above each note:



Chelsey Hamm. © 2020. CC BY-SA 4.0. Open Music Theory.

3.	"Tempi." Directions: Order the following tempi below, from slowest to fastest in the s	ix
	blanks. Then, answer the questions.	

Andante, Grave, Presto, Allegro, Adagio, Vivaci

) What are the four "slow tempi"?	
What does <i>cantabile</i> mean?	
What is the difference between a <i>ritardando</i> and an <i>acceler</i>	vando?
what is the difference between a rhardando and an decerei	ranao:
	. 1 1 1
Stylistic Periods." Directions: Order the following stylistic panks, from oldest to most recent. Then, answer the questions	
Classical, Renaissance, Romantic, Medieval, Post-To	onai, Baroque
ldest:	Most Recent
1	


4.

- A) What are the generally agreed upon years of the Classical era?
- B) What are the generally agreed upon years of the Baroque era?
- C) What are the generally agreed upon years of the Romantic era?
- D) What are the generally agreed upon years of the Renaissance era?
- 5. "Structural Features." Directions: Write the indicated structural features on the staves.


Write five fermatas, one above each note:



Write five caesuras, one after each note:




Write five breath marks, one after each note:



Chelsey Hamm. © 2020. CC BY-SA 4.0. Open Music Theory.

Write repeat signs at the beginning (after the clef), and the end:



Write repeat signs at the beginning (after the clef), and the end, along with a first ending (on the second-to-last note), and a second ending (on the last note):

