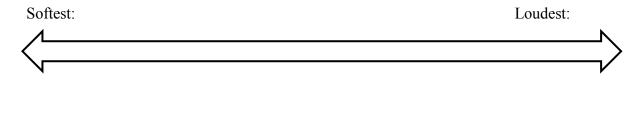
Name:
-------


## **Dynamics, Articulations, Tempi, Stylistic Periods, and Structural Features**

1. "Dynamics." Directions: Order the following dynamics below in the blanks, from softest to loudest. Then, answer the questions.

mf, ppp, ff, mp, f, p



- A) What is the difference between a *crescendo* and *decrescendo*?
- B) Why are "hairpins" so named?
- C) Is there a difference between a decrescendo and a diminuendo?
- D) Draw either a *crescendo* or *decrescendo* "hairpin" between the following dynamic markings below the staff (you will need one of each).



2. "Articulation." Directions: Draw the indicated articulation markings on the staves.


Draw a slur connecting the first note to the last note:



Draw legato markings above each note:



Draw staccato markings above each note:



Draw marcato markings above each note:



Draw accents above each note:



Chelsey Hamm. © 2020. CC BY-SA 4.0. Open Music Theory.

3.	"Tempi." Directions: Order the following tempi below, from slowest to fastest in the
	blanks. Then, answer the questions.

Andante, Grave, Presto, Allegro, Adagio, Vivaci

lowest	Fastest
V	\ /
A) What are the four "slow tempi"?	
B) What does <i>cantabile</i> mean?	
C) What is the difference between a <i>ritardando</i> and an <i>accelerando</i> ?	
Stylistic Periods." Directions: Order the following stylistic periods lanks, from oldest to most recent. Then, answer the questions.	below in the
Classical, Renaissance, Romantic, Medieval, Post-Tonal, Ba	roque
Oldest:	Most Recent:
\ \	


4.

- A) What are the generally agreed upon years of the Classical era?
- B) What are the generally agreed upon years of the Baroque era?
- C) What are the generally agreed upon years of the Romantic era?
- D) What are the generally agreed upon years of the Renaissance era?
- 5. "Structural Features." Directions: Draw the indicated structural features on the staves.


Draw five fermatas, one above each note:



Draw five caesuras, one after each note:



Draw five breath marks, one after each note:



Chelsey Hamm. © 2020. CC BY-SA 4.0. Open Music Theory.

Draw repeat signs at the beginning (after the clef), and the end:



Draw repeat signs at the beginning (after the clef), and the end, along with a first ending (on the second-to-last note), and a second ending (on the last note):

